


DCE Co-location Services and Market Data

Dalian Futures Information Technology Co., Ltd. August 2020

Building a Diversified, Open and World-class Derivatives Exchange







FOREWORD



Introduction of DFIT

Introduction of DFIT

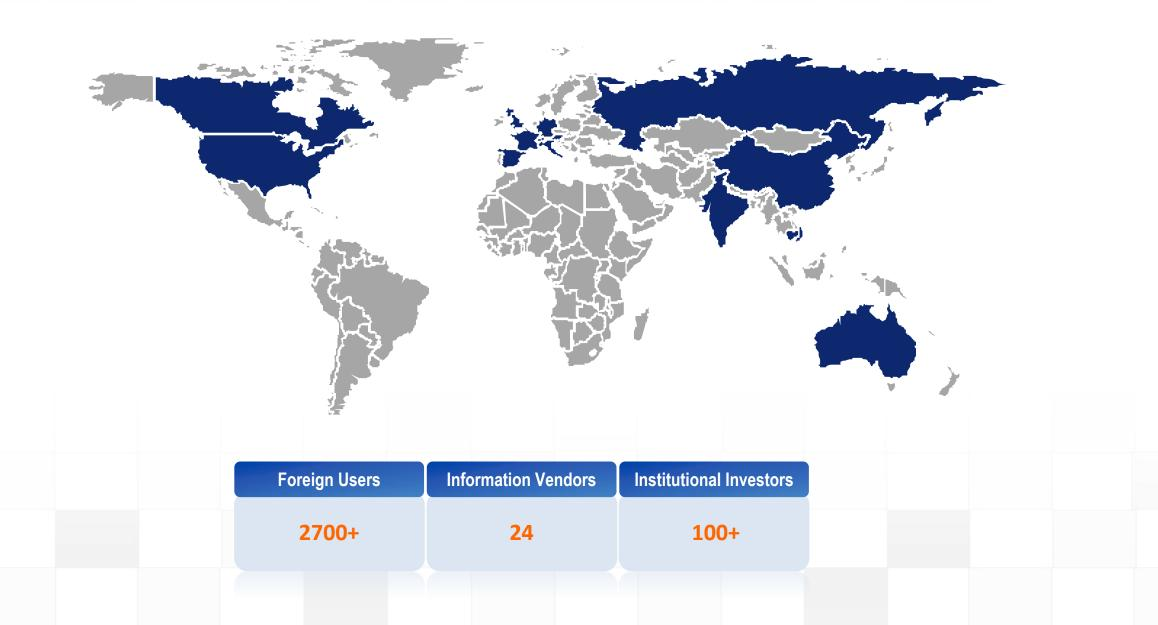




Dalian Futures Information Technology Co., Ltd. is a wholly-owned subsidiary of Dalian Commodity Exchange, established in 2005 and headquartered in Dalian. DFIT has set up product planning and R&D centers in Beijing and Shanghai respectively. Through more than ten years of technical accumulation, the company has more than 300 employees, with technical personnel accounting for about 80%. The product line has been fully developed from the Exchange, FCMs and investors.

Service Objects





Service Objects





CONTENTS



DCE Market Data

DCE Co-location Services

DFIT Products and Services

Overview



2020 vear 07 month	DCE Daily D	ata											
	Date: 2020	0724											
											Txt	🛗 Excel 🛛 🦷	Print
01 02 03 04	C2103	2,181	2,212	2,180	2,212	2,172	2,190	40	4,719	4,402	130	103,034.44	
<mark>05</mark> 06 07 08 09 10 <mark>11</mark>	c2105	2,196	2,227	2,194	2,225	2,189	2,209	36	37,332	204,417	6,129	824,961.85	
12 13 14 15 16 17 18	c2107	2,209	2,239	2,209	2,237	2,193	2,221	44	5,285	3,697	232	117,429.2	
19 20 21 22 23 24 25	c Subtotal								1,089,667	1,449,738	49,455	24,337,578.27	
	cs2009	2,644	2,658	2,609	2,629	2,623	2,628	6	155,250	92,966	-15,243	4,080,365.24	
26 27 28 29 30 31	cs2011	2,563	2,563	2,537	2,559	2,538	2,547	21	6,826	9,668	-40	173,891.98	
	cs2101	2,555	2,577	2,550	2,576	2,545	2,562	31	13,875	15,263	216	355,597.81	
✓AII	cs2103	2,577	2,594	2,566	2,585	2,575	2,577	10	2,065	659	-128	53,221.79	
	cs2105	2,554	2,572	2,543	2,565	2,548	2,555	17	90	638	-12	2,300.27	
No.1 Soybeans	cs2107	2,590	2,607	2,575	2,580	2,565	2,592	15	601	635	-20	15,578.63	
No.2 Soybeans	cs Subtotal								178,707	119,829	-15,227	4,680,955.72	
Soybean Meal	eb2007	-	-	-	5,360	5,360	5,360	0	0	0	0	0	
Soybean Oil	eb2008	5,402	5,562	5,402	5,417	5,402	5,540	15	36	1,255	-5	997.22	
RBD Palm Olein	eb2009	5,686	5,760	5,632	5,678	5,611	5,709	67	159,225	109,942	-2,621	4,545,139.19	
Corn Corn Starch	eb2010	5,717	5,788	5,643	5,725	5,659	5,728	66	19,952	6,508	1,483	571,519.13	
⊖ egg	eb2011	5,831	5,835	5,720	5,755	5,700	5,781	55	7,656	1,510	261	221,334.12	
Polished Round-grained Rice	eb2012	5,934	5,934	5,934	5,934	5,817	5,934	117	1	9	0	29.67	
fibre board	eb2101	6,006	6,048	5,913	5,954	5,900	5,979	54	5,130	12,210	1,092	153,364.88	
	eb2102	-	-	-	5,943	5,943	5,943	0	0	4	0	0	
ULDPE O PVC	eb2103	6,048	6,048	6,018	6,022	6,015	6,025	7	6	38	-1	180.76	
Polypropylene	eb2104	-	-	-	6,059	6,059	6,059	0	0	3	0	0	
 Ethenylbenzene 	eb2105	6,188	6,246	6,160	6,224	6,118	6,202	106	31	405	-9	961.43	
Coke													
Hard Coking Coal	Remarks:												
Iron Ore	(1) Price Quot	e Unit: T	he price	quote ur	it of fiber	board futur	es contra	ct will	be changed	from CNY/	Sheet to	CNY/Cubic Mete	er
ethylene glycol	since Dec 2nd	,2019											
Liquefied Petroleum Gas	(2) Price: CNY	/Ton, Eg	Ig: CNY/	500kg, F	iberboard	CNY/Cub	ic Meter,	Block	board: CNY/S	Sheet			
	(3) Volume, Ol	(Open Ir	nterest):	Lot									
	(4) Turnover: CNY (thousands)												
Futures Options	(5) Chg = Close - Prev Settle												
	(6) Contract Series: All options contracts with futures contracts of the same month												

http://www.dce.com.cn/DCE

- ✓ End of Day Market data
- ✓ Weekly Market Data
- ✓ Monthly Statistics



Level-2 Market Data (4 Snapshots/sec)

5 Level Depth Order

First 10 order at best bid & offer

Statistical Data

Real-Time Settlement Price

Level-1 Market Data (2 Snapshots/sec)


1 Level Order



合约名称	最新	买价	卖价	买量	卖量	成交量	涨跌	涨跌幅	持仓量	日増仓	开盘	最低	最高	昨结算	铁矿石2009 i2009 委托明细 -
铁矿石2009	887.5	887.0	887.5	75	193	28.87万	-12.0	-1.33%	41.71万	-27280	896.0	880.0	903.5	899.5	卖5 889.5 443 1 1
铁矿石2101	811.5	811.5	812.0	150	113	31.60万	-6.0	-0.73%	50.02万	29584	817.0	805.5	825.0	817.5	奏4 889.0 327 1 1
聚丙烯2009	7660	7659	7660	27	31	20.82万	-49	-0.64%	22.13万	-9193	7720	7637	7758	7709	奏3 688.5 97 1 13 5 10 1
聚丙烯2101	7414	7411	7414	53	3	51531	-42	-0.56%	13.76万	2410	7498	7400	7500	7456	素1 887.5 193 17 5 bid and offer price
乙二醇2009	3732	3732	3733	64	38	16.91万		-1.03%	14.68万	-6337	3782	3708	3794	3771	买1 887.0 75 2 15
乙二醇2101	3897	3897	3899	22	4	36827	-25	-0.64%	11.19万	1424	3926	3876	3935	3922	买2 886.5 309 1 1 1
聚乙烯2009	7015	7010	7015	817	163	15.73万	-170	-2.37%	18.78万	-2505	7170	7010	7175	7185	买3 886.0 135 40
聚乙烯2101	6975	6970	6975	308	306	68020	-125	-1.76%	15.86万	10907	7085	6970	7100	7100	\mathbb{X}^4 885.5 134 1 5
LPG2011	3974	3973	3974	25	5	11.21万	11	0.28%	89266	3432	3948	3931	4038	3963	天5 885.0 169 5 1 First 10 order quantity 总卖 901.4 10990
LPG2012	4044	4042	4046	4	33	22721	19	0.47%	28432	1482	4019	3999	4100	4025	急突 801.4 10990 at best bid and offer price
PVC2009	6495	6495	6500	493	386	76797	-95	-1.44%	10.14万	-1354	6595	6475	6600	6590	
PVC2101	6395	6395	6400	55	242	30386	-85	-1.31%	99823	4324	6470	6385	6480	6480	现手 4 开盘 896.0
焦炭2009	2051.5	2051.5	2052.0	14	8	68691	-15.5	-0.75%	10.19万	-1982	2072.0	2045.5	2080.0	2067.0	总手 28.87万 最高 903.5 持仓 41.71万 最低 880.0
焦炭2101	1989.5	1989.0	1990.5	10		22456	-26.0	-1.29%	38722	-3711	2020.0	1980.5	2028.0	2015.5	
苯乙烯2009	5364	5362	5364	4	5	82172	-120	-2.19%	10.61万	1081	5450	5322	5450	5484	日増 - 27280 万 結算所 Seg. 0 涨停 989. 0 昨收 896. 0 Latest price, Turnover,
苯乙烯2101	5752	5752	5754	5	8	9982	-89	-1.52%	27334	1328	5800	5700	5825	5841	鉄停 810.0 昨結 899.5 Highest price,
焦煤2009	1213.0	1213.0	1213.5	63	10	26842		-0.61%	46597	-7154	1215.0	1203.0	1221.5	1220.5	时间 价位 现手 増仓 开平 10:05:28 887.0 89 1 多开 Lowest Price etc.
铁矿石200	9 (DCEi2	2009) 1日						铁矿石	2101 (D	CE i2101)	1日				10:05:29 887.0 1 0 空换
MA组合(5,1	10,20,40,60,0			A10 869.55	MA	20 850.53	915.0		合(5,10,20,4)		MA5 810.60	MA10 78	34.00 M	A20 765.50	8785 10:05:29 887.0 1 -1 双平
						,ú	+							ń	
			709.0		ti¢†.								14+		10:05:34 887.0 1 0 空换 10:05:34 887.0 14 3 空开
807.5		.L		┉				/36.0			1. 1			U.S	10:05:35 887.0 20 -7 多平
600 5				10 100				643.0					A Real Provention		激油•00%in%eld%0visº 5 2 多开
000.0										Part -	۴				转到"段雪"级激增Windd‰s。-6 空平 10:05:39 887.0 14 -14 双平
Contraction of the local division of the loc									and the second secon						10:05:43 887.0 22 -4 空平
81天	591.5							813							10:05:48 887.5 4 -4 双平
	2020/05					2020/	08		202	20/05				2020/	

Level-2 DataFeed





Fairness

Multicast Technology

United Data Source

Safety

Market Data Content Encryption Processing

Flexibility

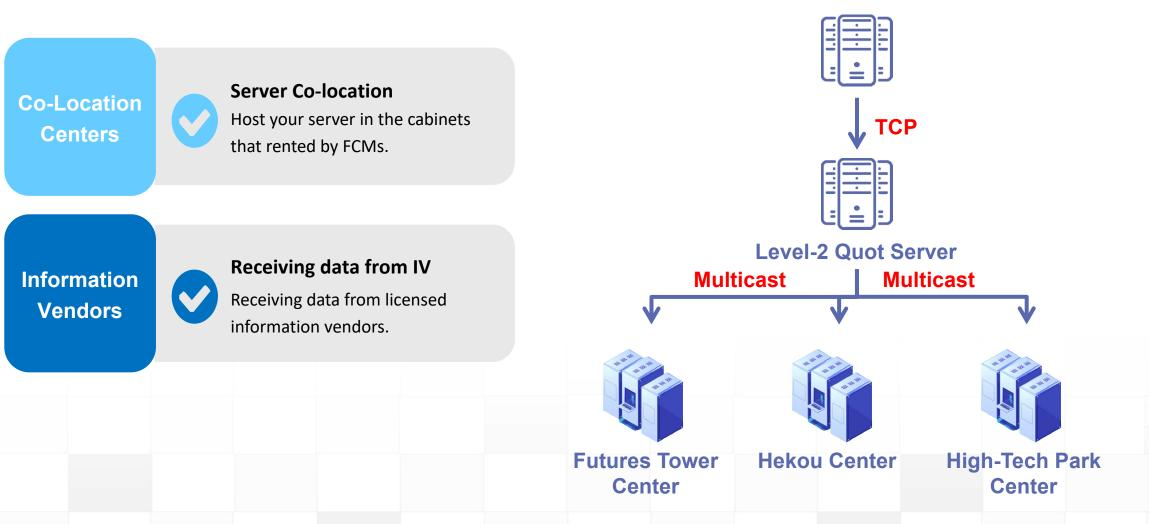
TCP, UDP and Multicast.

Windows & Linux API 24 HR Test Environment

Level-2 Datafeed Service

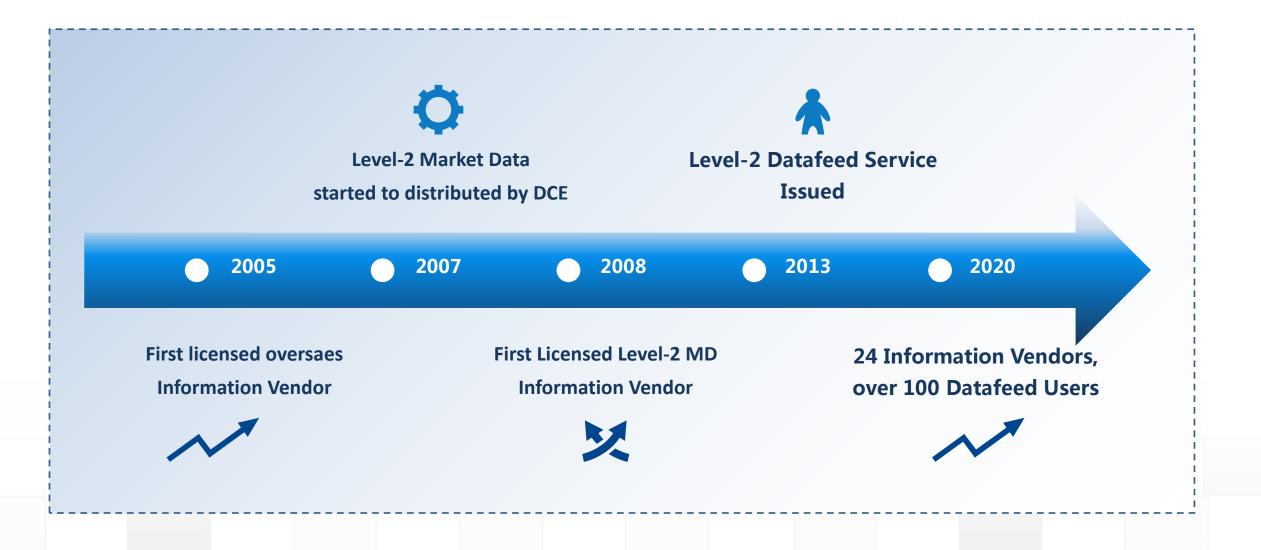


DCE Level-2 Front



Market Data Lisencing





Information Vendors List





CONTENTS



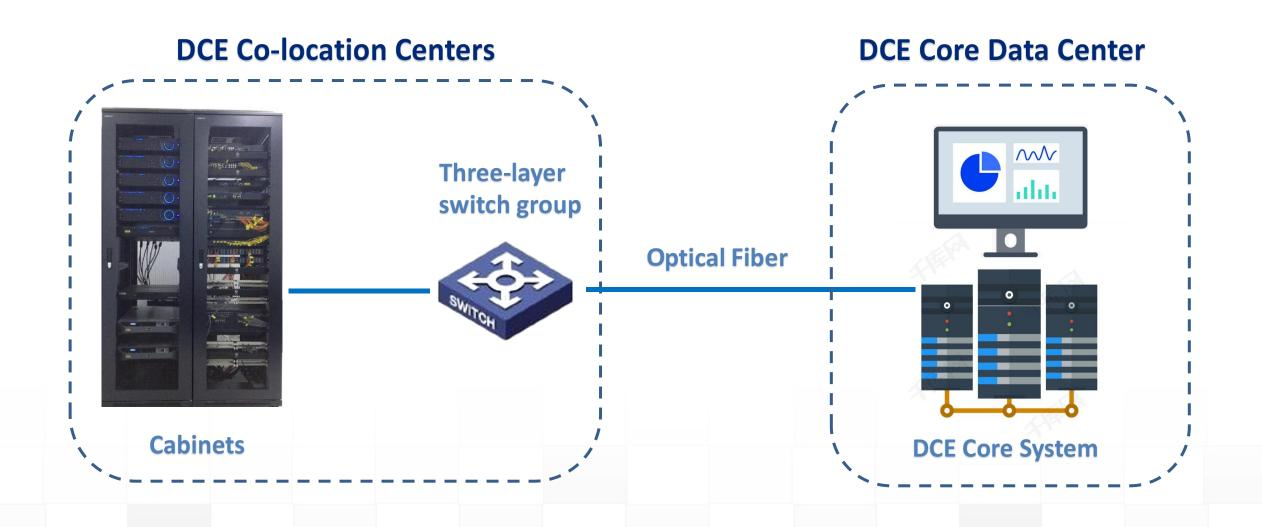
DCE Market Data

DCE Co-location Services

DFIT Products and Services

What is Co-location Service?





Introduction of Co-location Center







High-Fech Park

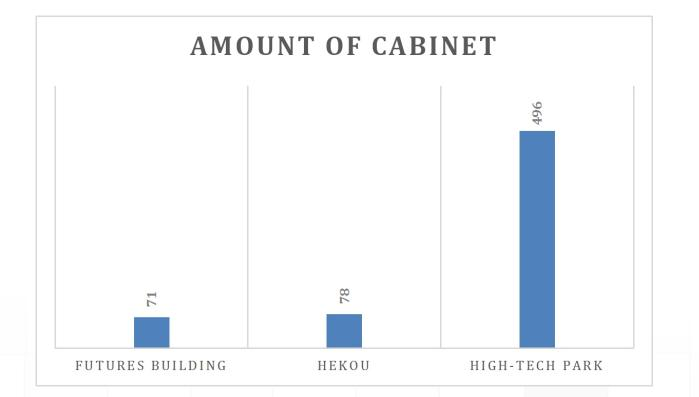
1. Offering trading hosting, link leasing and others, we offer the best quality services for FCMs as well as meet the business needs of traders.

2. Offering hosting service for quantititave trades, and disaster backup hosting for FCMs

3. Referring to T3+ international standard construction. It is a green energy data center with high reliability, high safety and high cost performance.

Introduction of Co-location Center







Introduction of Co-location Center





High-Tech Park Co-Location Center







High-Tech Park Co-Location Center







Professional and Experienced Team

Composed of experts in server, storage, network, security, infrastructure and other fields



High Standard and Quality Based on the service standards of ITIL and ISO20000,offering the most professional one-stop servi

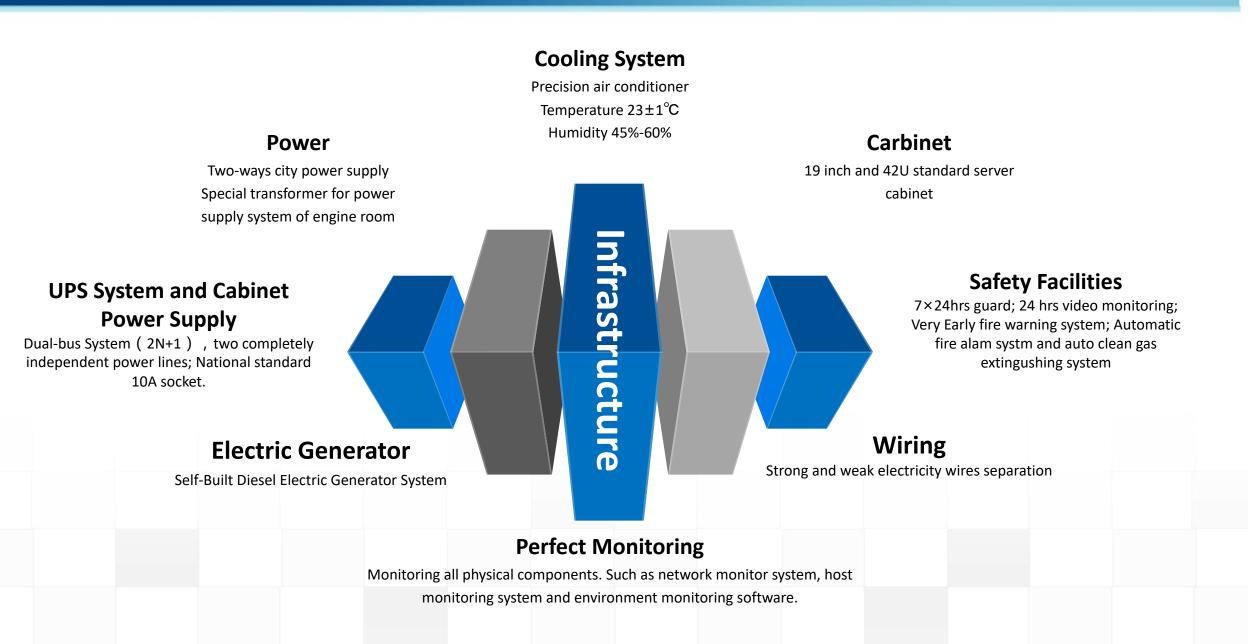
for FCMs and investors.



Safty and Reliability

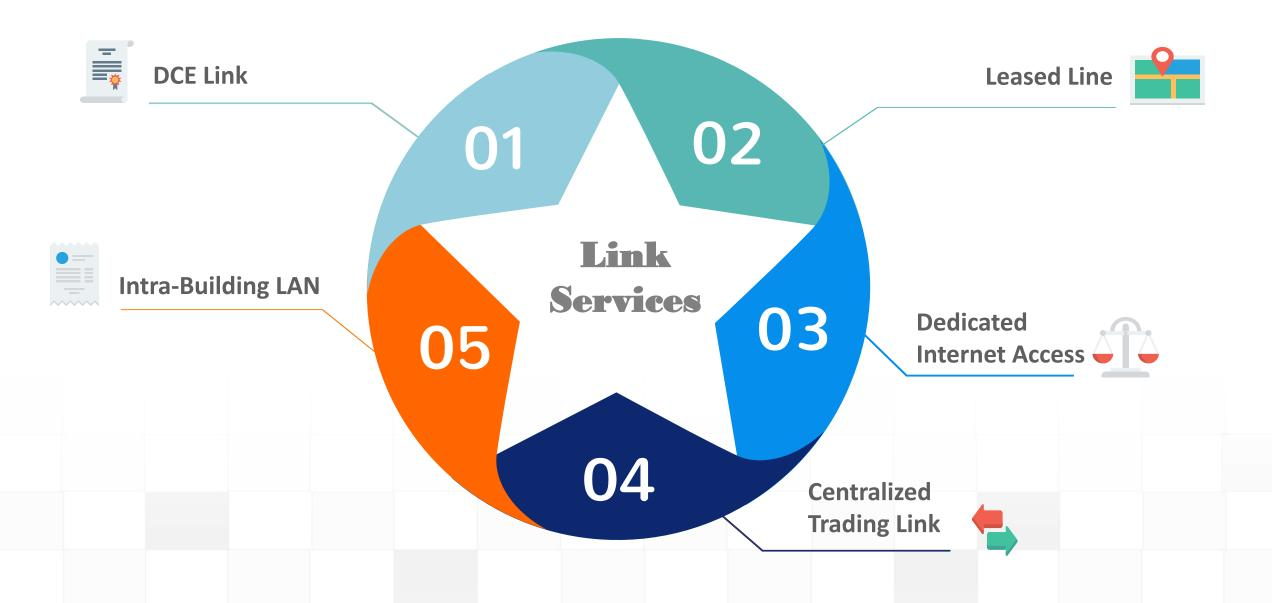
7 x 24 monitoring and security. Equipped with multistage network security monitoring, intelligent early warning system Infrastructure





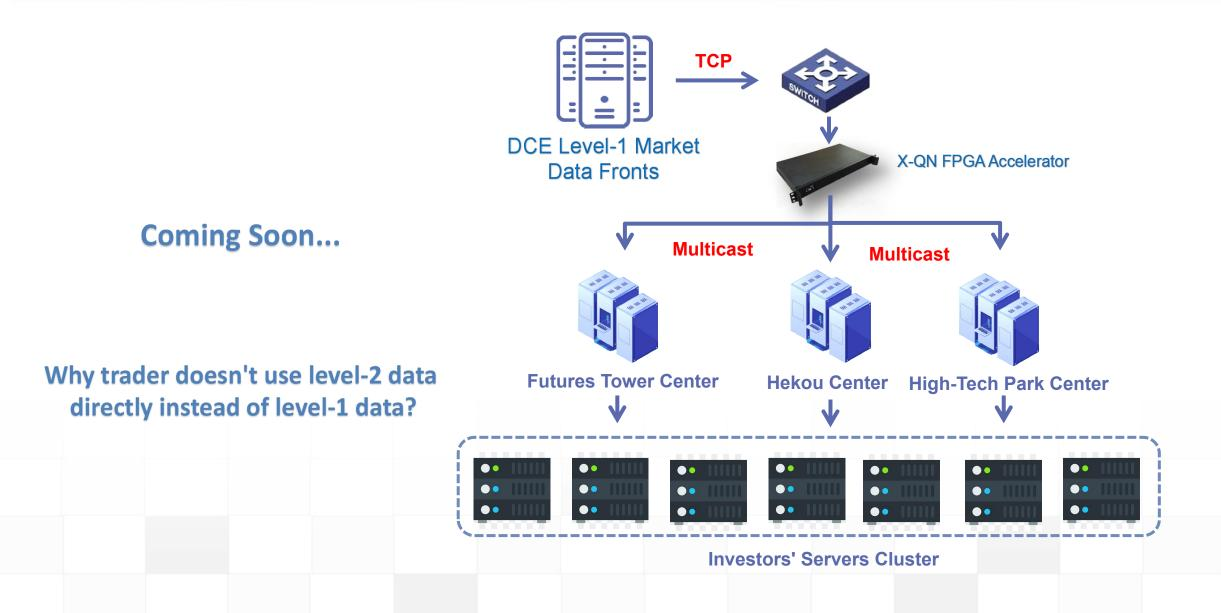
Connectivity





Level-1 Market Data Multicast Service





Level-1 Market Data Multicast Service



Fairness

In order to ensure the consistency of delay of the three co-location centers, the data sources are deployed in the market publishing area, and the multicast traffic is uniformly sent to multiple data centers to ensure that all FCMs and investors receive data from the same multicast source.

A

OTwin Channel C

Double multicast data source release the market data at the same time. FCMs or Investors are able to reselect the fastest way of market data by themselves. In addition, Two - way market data can backup each other. Stable

Level-1 market multicast service rely on the XQN technology. It's mature and stable as well as high security.

CONTENTS



DCE Market Data

DCE Co-location Services

DFIT Products and Services

Order Management System (X-One)



Characteristics

Faster and Easier

Optimization and Innovation

Optimize Trading Logic Independent Risk Control Independent Query Unit

S

0

Simplify Operation

More Convenient Operation and Maintenance Management Easier



High Expansibility

H

1 Management System Carries Multiple OMS 1 OMS Carries Multiple Seats

Easy Deployment

Ε

One-Button Deployment One Program File Two Configeration Files

Order Management System X-One DCE Version





Order Management System X-One Full Market Version



Planning

> X-One Full Market Version

In order to ensure the comparative performance superiority, it plans the comprehensive business of the whole futures market and the business function innovation with rapid characteristics as the highlight of the system, and takes the lead in supporting the new business of the exchange Ex. Portfolio margin.

New Generation

AND

Positioning

> X-One Full Market Version

 The positioning of full market version is that, mainly focus on the cross-market arbitrage needs of the program traders.
 Serve for the broader functional needs of the traders. Features





- The performance reaches the industry leading level (OPT=6us, RTT=13us)
- Continuous technological innovation
- Trading flow optimization
- More resonable risk control methods
- More compliance check mechanism
- Better understanding of supervised requirements
- DCE New Generation Core System Framwork
- Target high frequency trading user



		Recommended configuration					
	CPU	If single CPU: no less than 12 cores, L3 Cache					
	Memory	No less than 64G					
Server	Network Card	Solarflare low letency network card					
	Operating System	CentOS 7.2(7.6)					
		Overclocking Server is recommended					
Network	Switch	10GB low letency switches					

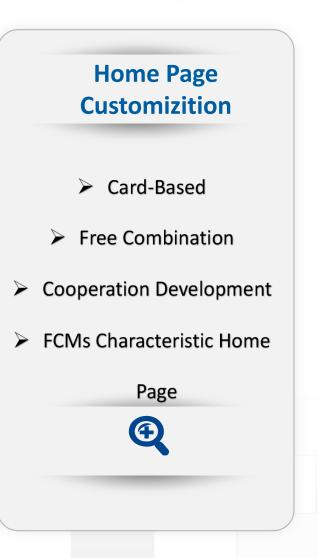


Market Data	 Futures, Securities, Gold, Spot etc. 								
Trading	 Variety Styles Multi - Channel, Cloud Conditional Order 								
News Information	 Comprehensive, Timely, Safe and Multiview 								
Characteristic Report	 Data integration, Various Forms, Convenient Operation 								

Financial Information Platform







(💝

数据报表

更多

全部

新闻资讯

我的关注

æ

资金流向

Wechat: Charles1989 Email Add: zhangyicheng@dce.com.cn Tel: +86 411 84806213







Address: No.129 Huizhan Road, Dalian 116023, China Tel: 86-411-84808888 Fax: 86-411-84808588 www.dce.com.cn

Thank You For Your Attention

Wechat: Charles1989 Email Add: zhangyicheng@dce.com.cn



Address: No.129 Huizhan Road, Dalian 116023, China Tel: 86-411-84808888 Fax: 86-411-84808588 www.dce.com.cn